

# Electromechanical Locking Solutions

Side Load Locks, Drop Bolts, Electric Strikes, Electromagnetic Locks, Roller Door and Gate Locks, Cable Transfers



# **Symbols**

(€

CE Rated

Complies with the requirements of the relevant European health, safety and environmental protection legislation



Fire Rated

Denotes that the product has been successfully tested on fire door assemblies by independent laboratories



C-Tick Approved

Applies to electrical and electronic devices, indicating compliance with relevant labelling notices and product standards



Two strong global brands— Dorma and Kaba — have combined forces and are now offering you a comprehensive portfolio of smart & secure access solutions, all from one, reliable source. Our new product portfolio includes everything from locks and keys to a fully networked electronic access solution, and everything from door closers and automatic doors to a mobile partition system.

All supported by a comprehensive service network.

# **Table of contents**







O2 Drop Bolts



O3 Electric Stikes



O4 Electromagnetic Locks



O5 Roller Door and Gate Locks



O6 Cable Transfers

### **KES100**

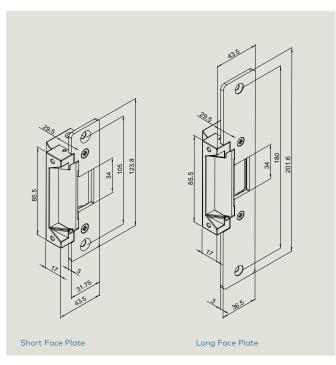
## Non Monitored Electric Strike

The KES100 Series ANSI electric strike is an economical choice, offering dual voltage 12/24V as standard and an interchangeable fail safe/fail secure feature.

It is constructed of solid zinc alloy housing, a stainless steel keeper and stainless steel face plate. Designed for use with large selection of morticed type locks and has a keeper depth of 16mm. Also included in the package is a 202mm long faceplate, making a single model suitable for all types of wooden, steel and aluminium door frames. Supplied as standard with trim plate to cover any damage to frame during installation.

#### **Features**

- Fail safe/fail secure interchangeable
- Dual voltage 12/24VDC
- 16mm keeper (allowing 19mm latch throw)
- Includes long face plate for timber frame installation
- · Includes trim plate
- Holding force 700kgs (1500lbs)Specification
- Optional Lip extension brackets are available for wide door jamb

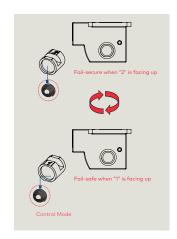




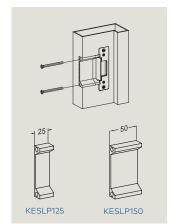


#### **Specifications**

Short Face Plate	124L x 43.5W x 29.5D(mm)
Long Face Plate	202L x 43.5W x 29.5D(mm)
Operating voltage	12/24VDC
Voltage tolerance	+/-15%
Current draw	250mA/12VDC, 150mA/24VDC
Operating temperature	-10° C ~ +45°C
Humidity	0~95%
Latch throw	19mm
Material	Zinc alloy body stainless steel faceplate and keeper







**Optional Accessories** 

Part No.	Description
KES100	ANSI Sized Electric 12/24VDC, Non Monitored

# **Electric Strikes**

# Accessories



**KESLP125** Lip Extension 25mm



**KESLP150** Lip Extension 50mm



**KESLP2225** Lip Extension 25mm



**KESLP2250** Lip Extension 50mm

Part No.	Description
KESLP125	Lip Extension 25mm, suit KES100
KESLP150	Lip Extension 50mm, suit KES100
KESLP2225	Lip Extension - 25mm, suit KES2200 Electric Strike
KESLP2250	Lip Extension - 50mm, suit KES2200 Electric Strike

## **Notes**

dormakaba Australia Head Office 46-52 Abbott Road Hallam VIC 3803 T: 1800 675 411 info.au@dormakaba.com www.dormakaba.com.au

dormakaba New Zealand Head Office Building P, 61-69 Patiki Road Avondale, Auckland 1026 T: 0800 436 762 info.nz@dormakaba.com www.dormakaba.co.nz

